HOW TO ORDER YOUR ACADEMIC REGALIA





FIRST THINGS FIRST....



CONGRATULATIONS!

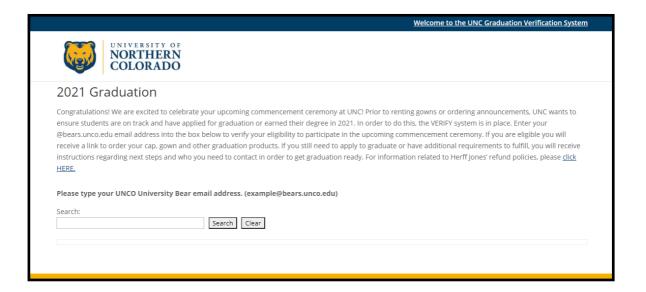
From all of us at Herff Jones and the University of Northern Colorado, we want to say, "Congratulations, future graduate!"

You have worked hard and persevered through some of the toughest times in recent history, and for that we applaud you! As your academic journey nears its end, please know we are here to help you celebrate your achievements. This guide will show you how to order your academic regalia and other achievement products.

STEP 1: VERIFY

In order to uphold the integrity of the achievements of all students, students must go through the VERIFY system. Using your <u>BEARS</u> email, this system checks to ensure that you have successfully applied to graduate before you can order your regalia and other achievement products.

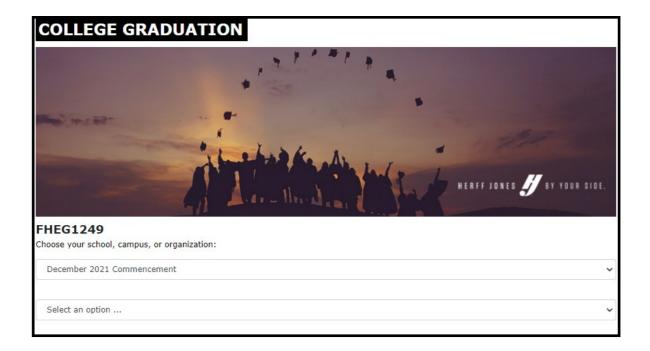
VIST: https://hjgradwalk.com/unco



Once you are approved by the VERIFY system, a link will appear that will take you to the website where you can order your academic regalia and other achievement products. If you are not approved by the system, instructions that articulate next steps will appear.

STEP 2: STUDENT INFORMATION

(IF APPLICABLE)



WE MAY NEED SOME ADDITIONAL INFORMATION.

After successfully gaining access through the VERIFY system some students may be taken to a page like the one above. This page will ask for some additional information to help our team ensure we are providing you with the appropriate regalia. Once all information is provided you will be redirected to the ordering site.

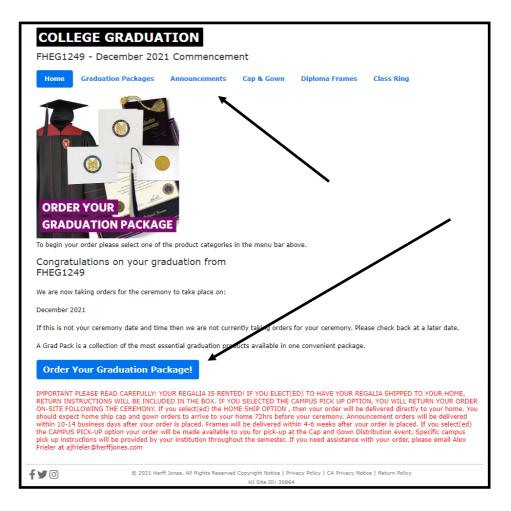
If this page does not appear for you, do not be alarmed! The absence of this page simply means we already have all the information we need to ensure we provide you with the appropriate regalia. You will be redirected straight to the ordering site.

STEP 3: MAKE YOUR SELECTIONS

NAVIGATING.

You will use the blue buttons at the top of the page or the large blue button at the bottom of the page to navigate through the site and make your product selections.

Graduation packages bundle our most popular items together and provide cost savings in some cases. If you would prefer to purchase items in an al-a-carte fashion, just click the corresponding button. Please note that you will be provided a link to our specific class ring ordering site by clicking the associated blue button.



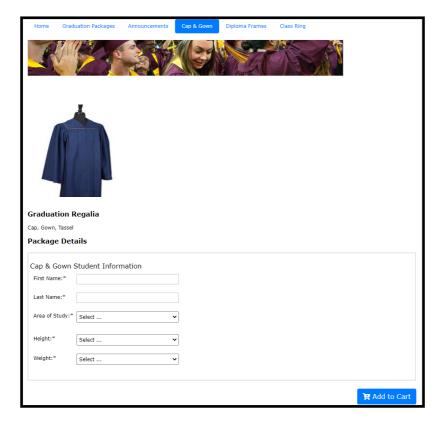
NOTE: Some pages throughout our site contain important information, which is often displayed in red. Make sure to carefully read this information when you see it.

STEP 4: ADDING ITEMS TO YOUR CART



See something you like?

Just click the image to begin adding the item to your cart.



Certain items will need you to provide additional information before you can add them to your cart. This often includes information for sizing or personal information for customized items.


Once you have inputted any requested information, just click the *Add to Cart* button.

📜 Add to Cart

A QUICK NOTE ON ANNOUNCEMENTS

CUSTOMIZED FOR YOU.

Our announcements allow you to customize them with your personal information. As such, before you can add these items to your cart you will need to input some additional information. There are many fields to fill in, but only your first and last name are required. When you are inputting your information, suggested entries may appear. These are only suggestions, and if you do not see an entry that fits with what you need, simply type your own entry into the appropriate field. You will see a proof before completing your purchase.



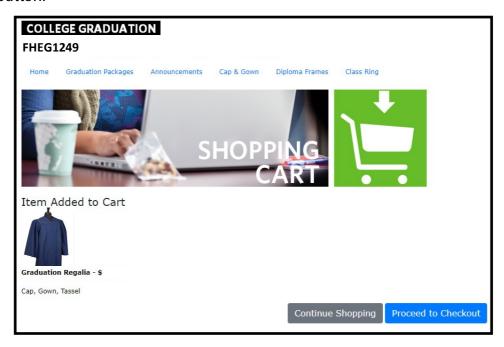
ORDER QUANTITIES.

Due to the customized nature of the announcements you are ordering, there is a starting minimum order quantity of 25 units. After you have ordered 25 announcements you can add more to your order in quantities of 5.

STEP 5: CHECKOUT

ALMOST DONE.

Once you have added an item to your cart, you will have the option to *Continue Shopping* or to *Proceed to Checkout*. To complete your order, make sure to click the blue *Proceed to Checkout* button.



Once you click the Proceed to Checkout button, you will progress through four simple steps to complete the checkout process. These steps are similar to the checkout processes of other e-commerce platforms. Please note that you will provide your credit information in the third step: **Review & Confirm**

Billing Information > Shipping Information > Review & Confirm > Order Complete

In the final step, *Order Complete*, make sure you scroll to the bottom of the page and click the *START NEXT ORDER* button. This will complete the process. Remember, you will receive a confirmation email within minutes of completing your order.

Start Next Order

YOU. ARE. DONE.

WELL AT LEAST WITH THIS PART.

Congratulations! You are now one step closer toward graduation. Be sure to check your email for your order confirmation and keep your information handy incase you need to work with a Herff Jones representative for any reason.

Remember, Herff Jones is here to help you! If you are having difficulties with ordering, need to check the status of your order, or just have questions or concerns please do not hesitate to reach out to us!

PHONE: 1 (800) 837-4235

EMAIL:

ajfrieler@herffjones.com

